
3-in 1-out HDMI Switcher

CHDMI-31

Operation Manual



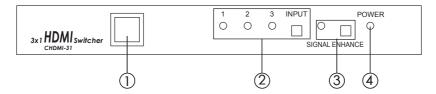
Introduction

Cypress CHDMI-31 is a high performance HDMI switcher with remote control. It allows your various HDMI sources to share one HDTV display. Simply pressing one button to select your desired HDMI source for display on the HDTV.

Features

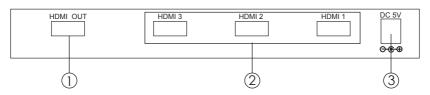
- * HDMI 1.2, HDCP 1.1 and DVI 1.0 compliant.
- * Signal Enhancement feature allows you to improve signal quality after long distance transmission.
- * LFD indicators.
- * Ideal for home theater integration.
- * Supports high resolution input: PC: VGA, SVGA, XGA, SXGA, and UXGA (1600 x 1200)& HDTV: 480i, 576i, 480p, 576p, 720p, 1080i, and 1080p
- * Remote control.
- * Easy to install and to operate.

Operation Controls and Functions Front Panel



- 1. Remote control sensor.
- 2. Input select/Indicators: Press the "INPUT" button sequentially to switch to your desired input source and the LED will illuminate to indicate which input source is selected.
- **3. Signal Enhancement/Indicator:** Press the "Signal Enhance" button to turn on this feature to improve signal quality after long distance transmission. Press again to turn off. The LED will illuminate when the signal is enhanced.
- 4. Power LED Indicator: The LED will illuminate when the power is connected.

Operation Controls and Functions Rear Panel



- 1. **HDMI output:** Connect the HDMI out of the unit to the HDMI input of your display of using HDMI cable.
- **2. HDMI inputs:** Connect your various HDMI sources to the 3 HDMI inputs of unit using HDMI cables.
- 3. Power: Plug the supplied 5VDC power supply into the unit.

Remote Control

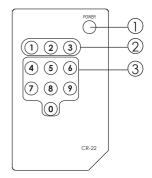
①. Power:

Press the button to turn on/off the unit.

2. Direct input selector:

Press 1, 2, or 3 to select the desired input source.

3). Void buttons (No function).



Specifications

- * Frequency Bandwidth: 1.65Gbps(single link)
- * Inputs: 3 x HDMI female ports (Type A connector)
- * Output: 1 x HDMI female port (single link)
- * 5VDC universal power supply
- * Weight (g): 570
- * Dimension (mm): 200(L)x105(W)x 25(H)

RS-232 Remote Control Protocol

The connection between splitter and remote controller with **RS-232 modem cable**. ns definition of modem cable

Switcher		Remote Controller	
PIN	Definition	PIN	Definition
1	NC	1	NC
2	T xD	2	R xD
3	RxD	3	TxD
4	NC	4	NC
5	GND	5	GND
6	NC	6	NC
7	NC	7	NC
8	NC	8	NC
9	NC	9	NC

RS-232 transmission format:

Baud Rate: 9600 bps

Data Bit: 8 Bits Parity: None Stop Bit: 1 bit

RS-232 command

- * The command is combined with a characters and digits.
- * This combination command code has to be separated by ASCII character SPACE
- * The command will be executed after ASCII character "CR" input
- * After ASCII character "CR" is entered, if the command is legal the unit will reply "OK" message
- * If the command is illegal, The unit will reply "NG" message

Command Code	Comment	
PORT 1	PORT 1 ON	
PORT 2	PORT 2 ON	
PORT 3	PORT 3 ON	
SIGNAL 1	ENABLE SIGNAL ENHANCE	
SIGNAL 0	DISABLE SIGNAL ENHANCE	
POWER 1	POWER ON	
POWER 0	POWER OFF	

Connection and Installation

